GREEN ORGANIZATIONAL CULTURE AND ORGANIZATIONAL PERFORMANCE: THE MEDIATING ROLE OF GREEN INNOVATION AND ENVIRONMENTAL PERFORMANCE

Submission date: 11-Dec-2021 07:58PM (NTC+0800) mad Imran

Submission ID: 1727521059

File name: 32386-84796-6-ED.docx (185.14K)

Word count: 6646

Character count: 40970





Jurnal Pendidikan IPA Indonesia



http://journal.unnes.ac.id/index.php/jpii

GREEN ORGANIZATIONAL CULTURE AND ORGANIZATIONAL PERFORMANCE: THE MEDIATING ROLE OF GREEN INNOVATION AND ENVIRONMENTAL PERFORMANCE

ABSTRACT

This study aims to develop and test a theoretical model that empirically examines how green organizational culture affects organizational performance. Additionally, investigated and statistically explored the study model's and their mediating role of environmental performance and green innovation, which had previously received little attention. For the sample size of 170 respondents, a quantitative approach was used. In addition, convenient random sampling was utilized to get data from the respondents. Data was gathered from a field survey utilizing a closed-ended questionnaire from Malaysia's industrial and service organizations from Malacca, Johor, Selangor, and Kedah states. The structural equation modelling approach was used to achieve the research purpose. Green organizational culture was a significant predictor of green performance in this research. Furthermore, the findings reveal that environmental performance and green innovation fully mediate the relationship between green organizational culture and organizational performance. However, this study has several limitations that lead to future research directions. The study's most significant drawback is that the data is collected merely from Malaysian industries, making generalization difficult. In addition, the cross-sectional data adds further restrictions to it. Nevertheless, by addressing organizational performance, which has not been empirically examined, this research adds to the current literature on green organizational culture, environmental performance, and green innovation. Furthermore, this research also presents a novel theoretical explanation for the relationships by understanding the mediating role of environmental performance and green innovation.

Keywords: Green organizational culture, Environmental performance, Green innovation,

Organizational performance. **Paper type:** Research paper

INTRODUCTION

Organizations increasingly incorporate sustainability into their plans and activities as public awareness and concern about increasing environmental sustainability grow (Ikram et al., 2019, Abid et al., 2021). As decision-makers confront rising public sensitivity, tighter environmental laws, and increasing shareholder pressure to protect the natural environment, performance problems become more relevant to organizations (Wang, 2019). However, today's industrialists, environmental policymakers, corporate executives, and academics concur that environmental deterioration impacts organizational performance (Kraus et al., 2020). Many scholars have investigated the development of managerial skills and attributes

that enhance organizational effectiveness, including economic and environmental performance (Dzhengiz & Niesten, 2020). Organizations are increasingly under pressure to develop and execute innovative and long-term solutions both inside their walls and throughout their supply chain networks (Neutzling et al., 2018).

Organizations must focus on environmental and nature conservation activities due to different performance problems that have been identified. In recent decades, industrial practitioners and academics have been motivated by a desire to pay attention to "green" problems (Vallaster et al., 2019). Researchers progressively shift their focus from overall discussion to concepts like green HRM practices (Chakraborty & Biswas, 2020), green supply chain management practices (Tan et al., 2016), green supply chain performance Cherrafi et al., 2018), green bonding (Li & Huang, (2017), and green innovation (Takalo & Tooranloo, 2021). Because of climate changes, business patterns have evolved quickly all over the globe. It is not enough to make a profit and acquire a competitive edge; organizations must also be responsible for the environmental consequences. As a result, the present research focuses on green organizational practices used to assess organizational performance. Green organizational practices are referred to as environmentally friendly acts that contribute to the conservation of the environment and create a sustainable future. Green practices affect how things are done inside firms, hence gaining profit (PerezValls et al., 2016). Thus, green practices must be inextricably linked to critical management and organizational activities (Helfat et al., 2007). These processes should be based on established procedures for identifying and fully using opportunities and adapting to environmental difficulties.

Environmental stewardship is becoming more important inside businesses, and it has become an integral element of their strategy and perspective (Wang, & Juo, 2021). According to Huang and Li (2017), green initiatives may help organizations achieve better outcomes by lowering manufacturing costs and increasing economic efficiency (Ghisellini et al., 2016). As a result, environmental efforts are often critical to long-term performance (Ainin et al., 2016). While environmental efforts are conceivable, embracing and implementing a green culture may improve organizational performance. There has been little empirical evidence that green innovation and organizational performance provide a competitive advantage to businesses (El-Kassar & Singh 2019). However, green organizational culture has received a lot of attention from researchers, and it is regarded as a significant phenomenon (Yang et al., 2017). Usually, all organizations focus on profit, but times change, and businesses must focus on the environment (Bennett & James 2017).

Researchers have looked at performance through a green organizational culture (Chandra et al., 2021). Furthermore, a few studies have shown that having a green organizational culture improves organizational performance considerably (Wang, 2019). Although various studies have linked green organizational culture to a firm's performance, researchers continue to concentrate on this relationship due to the lack of definitive findings (Muisyo & Qin, 2021). According to the literature, there is no clear link between green organizational culture and organizational performance (Shahzad et al., 2020, Imran & Ismail, 2021). Furthermore, several researchers supported moderators or mediators in the middle of green organizational culture and organizational performance (Gürlek and Tuna 2018; Chandra, 2021). As a result, our study adds two mediators between green organizational culture and organizational performance: environmental performance and green innovation. These two mediating variables were already studied in previous research and found to have significant mediating effects (Zameer et al., 2020; Gelmez, 2020). While according to Nishant et al., (2012) and El-Kassar and Singh (2019), little evidence exists within the relationship between green innovation and environmental performance on organizational performance.

Furthermore, research has shown that green innovation is critical to attaining long-term performance (Awan et al., 2019; Imran et al., 2021).

In light of the above, this research investigates the link between green organization culture, green innovation, and environmental performance, and it offers valuable management insights into the elements impacting organizational performance. Because there is a gap in the literature, this study investigates the influence of green innovation and environmental performance as a mediating factor in the relationship between green organizational culture and organizational performance (Wang, 2019; Kraus et al., 2020). Given that Malaysia is a developing country, there is a lack of literature examining these relationships (Kraus et al., 2020). The researcher believes that green innovation, green organizational culture, and environmental performance are key factors contributing to a country's economy (Singh et al., 2016; Hadjri et al., 2019; Harris et al., 2021). Green innovation and environmental performance were also evaluated as a mediator between green organizational culture and overall organizational performance in this study, which was conducted in the Malaysian context. In the next section, a review of the literature and the development of hypotheses are presented. Methodology and hypothesis results are provided in separate sections in the third and fourth sections. Last section results and discussion findings are addressed in light of prior literature, research limitations, implications for managers, and future research directions.

LITERATURE REVIEW

In sustainability, green organizational culture is a relatively undeveloped study topic. As a result, its definition is rather ambiguous. Some researchers Küçükoğlu & Pınar, (2016) and Gürlek & Tuna, (2018) argued that the concept of green organizational culture might be readily modified and inferred from prior organizational culture literature. The values, beliefs, ethos, and shared mental assumptions that guide members of an organization about the propriety of their actions and behaviour in different circumstances are referred to as organizational culture (Schein, 1992). Green organizational culture may be defined as the values, as well as principles, and beliefs that govern an organization's conduct and activities concerning the natural environment. It expresses an organization's unshakable desire or responsibility to remain dedicated to environmental problems. Pro-environmental culture, sustainability culture, green awareness, and eco-friendly culture are other names for green organizational culture. According to the researcher's organizations, organizational members think and act beyond economic motivations to maximize the beneficial effect of organizational operations while limiting detrimental operational actions on the natural environment; they have a "green" culture (Roscoe et al., 2019). Organizations with a green culture are more likely to evaluate and create different ways to address performance issues. Therefore, performance improvement methods are included in the purpose and vision of such organizations. A strong green culture puts pressure on manufacturers to adhere to business principles and encourages them to do so. As a result, green culture tends to influence organizational members' behaviour by the organization's objectives and ethos (Chang & Lin, 2015).

Choosing a relevant performance metric is getting more difficult, but it is becoming essential among business practitioners and academics. The researchers focused on environmental performance in this study. The researchers were interested in determining the environmental effects of manufacturing companies' activities, mainly when the green organizational culture was implemented. Manufacturers may evaluate their efforts, initiatives, and improvements in the natural environment using a comprehensive performance measure from an environmental standpoint. As defined by Dubey et al., (2015) and Rawashdeh (2018), environmental performance is directly related to the organization's activities and environment. It examines companies' capacity to reduce or eliminate

hazardous gas emissions, such as carbon dioxide, resulting from operational activities throughout a supply chain network. While this explanation is correct, it only addresses one of the essential elements of evaluating environmental performance: decreased harmful emissions. As a result, many studies (Chen et al., 2015; Esfahbodi et al., 2016; Feng et al., 2018; Anthony, 2019) have holistically conceived and evaluated environmental performance. These previous studies evaluated an organization's environmental performance based on its ability to reduce waste, reduce carbon dioxide emissions, and reduce energy consumption during production. However, reduce toxic material consumption, conduct frequent environmental audits, and reduce the overall environmental control of working activities.

Different businesses opt to embrace ecological practices due to the global concern for the environment. Unfortunately, in developing nations, this is not the case. Nonetheless, businesses must embrace this strategy since it allows them to protect the environment and decrease pollution (Alhadid, & As' ad, 2014; Ifrim et al., 2018; Küçükoğlu, 2018). Green innovation may be used for energy-saving product design, processes, and technology, as well as procedures that influence energy efficiency. Consequently, green innovation has evolved into a strategic instrument for attaining the industry's long-term sustainability and improving the Environment (Chang, 2011; Chiou et al., 2011). Since the industrial revolution, environmental damage has been with us, but it has grown much more severe and larger. It is regarded as one of the world's most pressing issues, and although remedial greener policies have been adopted in recent years, preventive efforts are required (Lin et al., 2014; Shahzad et al., 2020).

Organizational performance can evaluate the success of a business's strategic initiatives. Organizational performance, which includes efficiency and effectiveness, according to Szilagyi (1981), is the outcome of organizational actions. The differences between organizational goals and actual outcomes can be explained using organizational performance (Chan et al., 2012). Organizational performance states to financial and nonfinancial performance as it pertains to the performance of an organization for this research. Firms must make tough decisions if they want to thrive in today's changing climate and fierce competition. During a downturn in the economy, survival becomes increasingly difficult. According to research, addressing sustainability problems such as adopting a green organizational culture is essential to a business's long-term survival (Cherchem, 2017). According to Venkartraman and Ramanujam (1986), organizational performance can be measured in different ways: financial performance, operational performance, and organizational effectiveness. ROI and sales growth and profitability evaluate financial performance; operational performance can be measured by market share, product launches, and market success rates; and organizational effectiveness can be measured by employee satisfaction and business enthusiasm. Because focusing especially on the financial index leads to an overemphasis on an organization's interior performance while neglecting external environmental performance (Úbeda-García et al., 2021). At the same time, Kaplan and Norton (1996) suggested the balanced scorecard process to increase conventional organizational performance measurements.

HYPOTHESES DEVELOPMENT

Organizational performance offers important environmental impact information, compliance with regulations and organizational systems (Wijethilake et al., 2018; Wong, 2013; Bassey et al., 2013), representing the efficacy and efficiency of the environmental activities of the organization's (Lee 2020). In addition, organizational performance refers to measuring the relationship between the organization and the Environment (Cegarra-Navarro et al., 2016; Trumpp & Guenther, 2017; Mahrous & Genedy, 2019). Prior research has demonstrated that green organizational culture may alter the way organizations think and that employees of the organization are key representatives of amendment in this

development (Roscoe et al., 2019). Wang (2019) suggested that organizations can implement a green culture approach if organizational management values are strong and environmental protection concerns are expressed (Leonidou et al., 2015; Chen et al., 2015). Furthermore, a formally green organizational culture based on environmental principles may ease and integrate activities in an organization concerning many environmentally friendly products (Wang, 2019; Qu et al., 2021). Consequently, a green organizational culture may be a valuable tool in assisting organizations in translating their ecologically proactive objectives into organizational performance (Glisson, 2015; Pham et al., 2018).

The managerial challenge is to balance two opposite objectives in facing environmental pressures: choosing an optimal level of performance, although it can cut profits and achieve the lowest possible levels of efficiency to maximize profits (Levinthal & Workiewicz, 2018). When it comes to finances in a green strategy, organizations with a scarcity of a green culture may have to do it with a tiny budget. In that case, top management may allocate these two key organizational significances rather than environmental procedures. These resources, however, are needed to fund environmental action. This causes a manufacturing business to prefer the second goal. In contrast, green organizational culture may be a major driver if organizations with a green culture face pressures from environmental shelters to improve and disclose performance. Therefore, the initial goal for optimum organizational performance may be the greatest option. Previous literature has established that green organizational culture has a positive and significant relationship towards organizational performance (García-Machado & Martínez-Ávila 2019; Chandra et al., 2021); as a result, it is proposed that:

H1; Green organizational culture has a significant positive impact on organizational performance.

It's worth discussing if green organizational culture leads to better environmental performance. Only a few pieces of research have been carried out to confirm the link between these two key constructs. Wang (2019) found that green organizational culture strongly predicts environmental performance across 321 Taiwanese manufacturers from various industries. Hadjri et al., (2019) and Hardika et al., (2019) showed that green organizational culture is positively linked to environmental performance in Indonesian research. Manufacturing companies that want to improve their environmental performance should try to create a learning environment inside their "four walls" to quickly adjust to changing environmental factors (Afum et al., 2020). According to several studies (Margaretha & Saragih 2013; Roscoe et al., 2019), manufacturing industries are more likely to establish and adopt a green culture if senior management shows more dedication and importance to environmental issues. As a result, to enhance environmental performance, senior management tends to continuously prioritize and monitor a broad range of environmental policies and take formal action to ensure that all other employees of the organization work toward environmental objectives.

A green organizational culture-based organization, on the other hand, that wants to enhance environmental performance not only emphasizes top management support but also makes a deliberate effort to invest in other organizational workers about environmental projects. Green initiatives are included in mission statements by such organizations to guide organizational workers (Dangelico & Pontrandolfo, 2015) and further build a workforce capable of addressing environmental disputes to attain environmental performance. One of the primary reasons for implementing a green culture approach is to verify that the concept of environmental sustainability is ingrained in the minds of all employees. If businesses embrace a green culture based on a winning strategy that involves all organizational employees, environmental performance is expected to improve. Following the logic of the preceding reasoning, researchers hypothesize that:

H2; Green organizational culture has a significant positive impact on environmental performance.

According to Porter et al., (2016), Green organizational culture is defined as the collection of assumptions, beliefs, symbols, and artefacts of an organization that represent a desire or need to function in an ecologically sustainable way. On the other hand, Green culture may be defined as addressing environmental issues as an organizational cultural value (Pham & Tuckova, 2018). Moreover, Green organizational culture is a critical idea that all businesses should embrace to stay productive and competitive for a longer period (Masri & Jaaron, 2017). An organization's "green" culture is described as one in which employees go beyond profit-seeking aims to minimize the negative environmental effect of their work while enhancing the positive impact, according to Roscoe et al., (2019). Organizational green culture includes expectations, qualities, and artefacts representing the organization's requirements and aspirations regarding environmentally sustainable activities (Tahir et al., 2019). To achieve and retain a competitive edge, organizations must establish a green culture and engage in green innovation initiatives. According to Scholz and Voracek (2016), organizations may contribute more to environmental preservation by adopting a green organizational culture.

Furthermore, the environmental actions will assist the organizations in developing and managing their employees' environmental responsiveness and a green culture. Who will improve customer well-being and organizational performance by conserving energy, rationalizing consumption of water usage, as well as reducing destruction of waste and pollution (Pham et al., 2018). As a result, organizations need a strong culture that encourages innovative setups. For example, if their aim is green innovation, green ideas must be communicated across the organization. Green organizational culture ensures the successful implementation of green innovation since it impacts both the organization and its employees (Gürlek & Tuna, 2018). The significance of a green organizational culture as a predecessor of the green innovation was investigated by Küçükoğlu and Pınar, (2016) and Chandra et al. (2019). According to their research findings, green organizational culture has a substantial and beneficial effect on green innovation. Sepahvand et al. (2020) presented that a green organizational culture can enhance the innovative performance of green products in any organization. The researcher noticed that organizational culture could be a key factor in innovation according to previously studied literature. As a result, the following hypothesis is put forth:

H3; Green organizational culture has a significant positive impact on green innovation.

Previous research has shown that businesses' constructive and sustained efforts to improve environmental performance increase stakeholder satisfaction, contributing to competitive advantages (Jorge et al., 2015). Huynh (2020) claimed that environmental pollution reduction and organizational productivity are well linked, with the results indicating that environmental performance has a favourable impact on organizational efficiency. Furthermore, good environmental performance may lead to various benefits for businesses, such as increased effectiveness in applying input assets, lower manufacturing costs, and a boost in organizational status, which can help businesses grow their market share (Chuang & Huang, 2018). The benefits may enable businesses to increase firm value and improve organizational performance. Huynh (2020) has reaffirmed the use of environmentally friendly practices to enhance the performance of environmentally responsible firms to offer them good opportunities and various advantages. Therefore they can improve their organizational performance by lowering pollution, risks and expenses of production and improving the quality of results and business efficiency. In addition, Manrique and Martí-Ballester (2017) suggested that firms with proactive environmental attitudes could achieve greater environmental performance. Several experimental findings in previous literature indicate that environmental performance positively affects organizational performance.

Khanifah et al. (2020) also contended that businesses expect investors to react positively to their reputation as an organization to attract them to invest more capital in the firms, increasing their organizational performance and bringing the investors benefits and enhancing their strong value. However, the firms had better respond favourably to government regulations for environmental pollution than to take an active role in environmentally friendly activities to establish an organizational reputation and improve commercial efficiency.

H4; Environmental performance has a significant positive impact on organizational performance.

Green initiatives are only implemented when organizations think that doing so would result in financial gains, operational improvements, and a boost to their competitive edge (El-Kassar & Singh, 2019). Green initiatives would certainly enhance the organization's overall environmental and organizational performance (Weng et al., 2015). Green innovation is divided into two categories: green products and green processes. Green product innovation refers to developing a new product or service with no negative environmental effect other than the existing product (Paul et al., 2014). While, green process innovation enhances current production processes and environmentally friendly technology to create products and deliver services with minimal environmental effect (Tang et al., 2018). The green product's implementation and the process innovation are linked to a successful business strategy and its environmental performance (Chiou et al., 2011). Green supply chain management and organizational performance impact this relationship (Lin et al., 2014). As Zhang and Zhu (2019) stated in their study, green innovation with the product and process innovation decreases energy utilization, pollution releases, trash reprocessing, and green product strategy. In addition, for inside and outside pressures, green products, including process innovation, have been proven to influence competitive improvement through strong environmental culture and values (Li et al., 2018; Wang, 2019).

H5; Green innovation has a significant positive impact on organizational performance.

The previous debate on the link between green organizational culture, environmental performance, green innovation, and organizational performance suggested that green organizational culture, environmental performance and green innovation should improve organizational performance. Furthermore, the literature showed that a green organizational culture enhances organizational performance considerably (Wang, 2019; Chandra, 2021). Despite this, Tahir et al. (2019) have shown that green organizational culture has a mixed correlation with organizational performance. The link between green organizational culture and corporate performance is thus deficient and must be more investigated by including a mediator variable. Therefore, environmental performance and green innovation mediate between green organizational culture and organizational performance. Figure 1 depicts a proposed model evaluated in industrial settings to explain the connection between these variables. We thus suggest these hypotheses:

H6. Environmental performance has significantly and positively mediated between green organizational culture and organizational performance.

H7. Green innovation has significantly and positively mediated between green organizational culture and organizational performance.

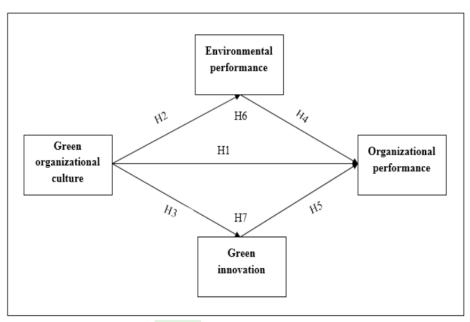


Figure 1. Research Framework

METHODS

For the purpose of this research, data were collected from major Malaysian manufacturing firms using online questionnaires. These manufacturing firms enlisted in the Federation of Malaysia Manufacturer (FMM). According to Iranmanesh et al., (2019), little attention has been paid towards manufacturing firms that enlisted in the Federation of Malaysian manufacturing directory with regards to green organizational culture, green innovation, environmental performance and organizational performance. Several manufacturing organizations in Malacca, Johor, Selangor, and Kedah, Malaysia. The selection of these states is due to the high concentration of manufacturing firms within these states. The organizations are appeals & clothes, beauty & personal care, chemical, plastic, raw materials, food & drinks, and furniture and furnishing. In Malaysia, these businesses are recognized as technologically advanced and innovative businesses. The present research is a quantitative study of the Malaysian manufacturing industry to evaluate environmental performance and green innovation as mediators in the relationships between green organizational culture and performance. Due to the COVID-19 pandemic, the data for this research was obtained through email. Managers of 550 private limited manufacturing companies in Malaysia received questionnaires through email. Therefore convenience sampling technique was employed for this study. A total of 315 organizations accepted to participate in the study. Increase in the number of COVID-19 cases in these states, 315 questionnaires were emailed to these organizations. Only 170 accurate and complete questionnaires were obtained, which were suitable for further investigation, equivalent to 54%.

Demographic representation was shown in Table 1, as 170 managers and owners from manufacturing industries comprise the Malaysian population. 130 (76%) of responders are male, while the remaining 40 (24%) are female. Also, 83 (49%) respondents fall into the range of 45–55 years, surveyed by 34 (20%) in 25–35 years. While in the range of 35–45 and above 55, 40 (23%) and 12 (8%). Similarly, in marital status, 27 employees were (16%) unmarried, and 143 employees were married (84%). In terms of education, 91 (51%) of the respondents have obtained a master's degree, 56 (33%) a bachelor's degree, and the remaining 15 (9%) diploma and 8 (5%) PhD degree education. Additionally, in terms of job experience, about 77 (45%) of respondents have 11-15 years of experience, while about 45 (27%) have 16 or above years of experience, about 36 (21%) have 6-10 years of experience,

and the other 12 (7%) have 1-5 years of experience. Moreover, 52 (31%) respondents are employed as sales managers. In comparison, another 48 (28%) of the respondents are firm owners, and 39 (23%) of respondents are employed as finance managers, while another 31 (18%) are employed as H.R. managers. As mentioned in the table 1, 47 (27%) respondents from Furniture & Furnishings as followed by 44 (26%) Beauty & Personal Care, 42 (25%) Food & Beverage and 37 (22%) were from Apparel & Clothing industries. According to the study, data were collected from various Malaysian states, such as 50 (29%) respondents from Malacca, 62 (37%) Johor, 39 (23%) Selangor and 19 (11%) respondents from Kedah.

Table 1. Demographic profiles

| Characteristics | Option | Frequency | Percentage (%) | Total |
|-----------------|-------------------------|-----------|----------------|-------|
| Gender | Male | 130 | 76 | 170 |
| | Female | 40 | 24 | |
| Age | 25-35 | 34 | 20 | 170 |
| | 35-45 | 40 | 23 | |
| | 45-55 | 83 | 49 | |
| | 55 – above | 13 | 8 | |
| Marital Status | Single | 27 | 16 | 170 |
| | Married | 143 | 84 | |
| Education | Diploma | 15 | 9 | 170 |
| | Bachelor's degree | 56 | 33 | |
| | Master's Degree | 91 | 53 | |
| | PhD | 8 | 5 | |
| Work Experience | 1–5 years | 12 | 7 | 170 |
| • | 6-10 years | 36 | 21 | |
| | 11–15 Years | 77 | 45 | |
| | 16 or above Years | 45 | 27 | |
| Position | Owner | 48 | 28 | 170 |
| | H.R. Manager | 31 | 18 | |
| | Finance Manager | 39 | 23 | |
| | Sales Manager | 52 | 31 | |
| Types of | Food & Beverage | 42 | 25 | 170 |
| Manufacturing | Apparel & Clothing | 37 | 22 | |
| | Beauty & Personal Care | 44 | 26 | |
| | Furniture & Furnishings | 47 | 27 | |
| States | Malacca | 50 | 29 | 170 |
| | Johor | 62 | 37 | |
| | Selangor | 39 | 23 | |
| | Kedah | 19 | 11 | |

The constructs included in this research table 2 are green organizational culture, environmental performance, green innovation, and organizational performance. All of the variable items of the suggested questionnaire were established on a 5-point Likert scale, 1 "strongly disagree" to 5 "strongly agree". All measurable variables in this study are derived from prior research. For green organizational culture, six items were used in this study. These items were adopted by Fraj et al., (2011) and Wang (2019). The environmental performance was evaluated using a scale established by Lisi (2015) and Ramanathan (2018), which contained five items. Green innovation consists of eight items, including green product and green process innovation four items (Chen et al., 2015). While organizational performance was assessed using an eleven-item measure developed by Wu and Wu (2014) and Huynh (2020).

Table 2. Variables with included items

| S. No. | Variable | No. of items | Source |
|--------|------------------------------|--------------|------------------------------|
| 1 | Green organizational culture | 6 | Fraj et al., (2011) and Wang |
| | | | (2019) |
| 2 | Environmental performance, | 5 | Lisi (2015) and |
| | | | Ramanathan (2018) |
| 3 | Green innovation | 8 | Chen et al., (2015) |
| 4 | Organizational performance | 11 | Wu and Wu (2014) and |
| | | | Huynh (2020) |

RESULTS AND DISCUSSION

Partial least squares structural equation modelling (PLS-SEM) was used to investigate the relationship shown in Figure 1. The software used was Smart PLS 3.3.3. Rather than using the conventional covariance-based approach, PLS-SEM was employed in place of that. This is because PLS-SEM needs a large sample size, as required by CB-SEM (Kline, 2012). PLS-SEM is a beneficial technique for assessing a complex, hierarchical model reflecting soft modelling assumptions appropriate and favourable for SEM (Papadopoulos et al., 2017). Complex models are often used for quality assurance in business analytics (Papadopoulos et al., 2017). The validation of the measurement model in figure 2 is the first stage in using the PLS-SEM technique, and the structural model in figure 2 path calculation is the second. The validity of the measurement model is determined by evaluating the constructs' convergent and discriminant validity and their reliability (Henseler et al., 2015). The structural model is fitted by calculating the path coefficients once the model has been verified. The findings of the measurement model are shown in Tables 3 and Table 4. Cronbach's alpha and composite reliability tests were used to evaluate internal consistency for the purpose of all constructs. The Average Variance Extracted (AVE) method assessed convergent validity. The item loadings were examined to see whether the index was reliable for model measurement. Each measure's loading should be at least 0.70 to ensure that the index's reliability is maintained (Hair et al., 2021). All of the loads complied with the requirements. Cronbach's alpha and composite reliability were used to evaluate the reliability of all reflective constructs. Most previous research has regarded Cronbach's Alpha and composite reliability as a minimal criterion above or equal to 0.7, with values less than 0.6 being thought to indicate a lack of reliability (Asadi & Dahlan, 2017).

Table 3. Constructs' reliability and convergent validity.

| Constructs | Cronbach's | Composite | Average Variance |
|------------------------------|------------|-------------|------------------|
| | Alpha | Reliability | Extracted (AVE) |
| Environmental performance | 0.833 | 0.883 | 0.602 |
| Green innovation | 0.926 | 0.939 | 0.659 |
| Green organizational culture | 0.877 | 0.908 | 0.624 |
| Organizational performance | 0.858 | 0.888 | 0.503 |
| performance | | | |

Cronbach's alpha and composite reliability both satisfy the required criteria; therefore, the internal consistency reliability can be deemed acceptable, according to Table 3. Convergent validity was determined using the Average Variance Extracted (AVE) method, which can be accepted if all constructs had AVE values greater than 0.5. (Fornell and Larcker, 1981).

Table 3 shows that the Average Variance Extracted (AVE) ranged from 0.503 to 0.659, which met the criteria.

To evaluate the research instrument's discriminant validity for this study, the researcher was used both the Fornell-Larcker criteria and Heterotrait – Monotrait (HTMT) ratio. Table 3 demonstrates that the squares roots (correlation with other constructs) of each construct were greater than the sum of squares derived from each construct, supporting the discriminant validity of the survey instrument.

Table 4. Fornell-Larcker criterion analysis.

| Constructs | ENP | GNI | GOC | ORP |
|------------|-------|-------|-------|-------|
| ENP | 0.776 | | | |
| GNI | 0.676 | 0.812 | | |
| GOC | 0.733 | 0.613 | 0.790 | |
| ORP | 0.758 | 0.796 | 0.761 | 0.709 |

ENP= Environmental performance; GNI= Green innovation; GOC= Green organizational culture; ORP= Organizational performance.

Note: The highlighted values demonstrate that the AVEs are greater than the correlation, indicating discriminative constructs.

To evaluate the model's validity and multicollinearity, it is important to calculate the Heterotrait–Monotrait (HTMT) ratio. According to Henseler et al. (2015), HTMT is the relationship between trait correlation and the correlation within each trait. Table 5 states that if the HTMT value is projected to rise by more than 0.9, it will lack discriminant validity. From Table 5, it is clear that all constructs have met the threshold value, which means our reflective model has reached the discriminant validity.

Table 5. Heterotrait – Monotrait (HTMT) ratio

| Constructs | ENP | GNI | GOC | ORP |
|------------|-------|-------|-------|-----|
| ENP | | | | |
| GNI | 0.761 | | | |
| GOC | 0.853 | 0.675 | | |
| ORP | 0.867 | 0.871 | 0.837 | |

ENP= Environmental performance; GNI= Green innovation; GOC= Green organizational culture; ORP= Organizational performance

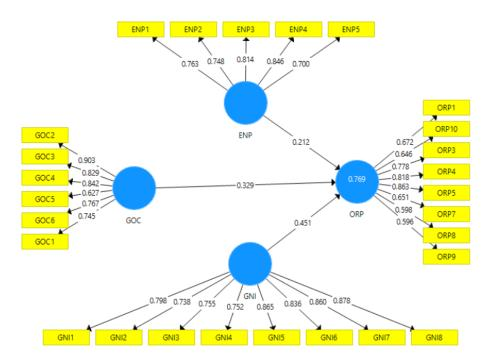


Figure 2. Measurement Model

The PLS-SEM includes the measurement (outer) and structural (inner) models. For example, the measurement model figure 2 encompasses individual item reliability, internal consistency reliability, convergent validity, and discriminant validity.

The researchers compute the p-value and t-value in the structural model to test the given hypotheses. The suggested hypotheses are accepted if the t-value is higher than 1.96, the p-value is less than 0.05. The bootstrapping method's findings are shown in Table 6 below.

Table 6. Hypotheses results

| 2 | | | | | | |
|------------|--|-----------|-------|-----------|-----------|-----------|
| Hypotheses | Paths | β - value | S. D | T. Values | P. Values | Results |
| H1 | GOC -> ORP | 0.642 | 0.034 | 18.924 | 0.000 | Supported |
| H2 | GOC -> ENP | 0.753 | 0.026 | 28.885 | 0.000 | Supported |
| Н3 | GOC -> GNI | 0.630 | 0.053 | 11.842 | 0.000 | Supported |
| H4 | ENP -> ORP | 0.385 | 0.057 | 6.781 | 0.000 | Supported |
| Н5 | GNI -> ORP | 0.559 | 0.053 | 10.562 | 0.000 | Supported |
| Н6 | $\mathrm{GOC} \to \mathrm{ENP} \to \mathrm{ORP}$ | 0.290 | 0.046 | 6.362 | 0.000 | Mediated |
| H7 | GOC -> GNI -> ORP | 0.352 | 0.049 | 7.263 | 0.000 | Mediated |

Note: GOC, green organizational culture; ORP, organizational performance; ENP, environmental performance; GNI, green innovation.

In light of the predicted relationships in table 6, it is clear that green organizational culture has a significant positive impact on organizational performance ($\beta = 0.642$, t = 18.924, p-value = 0.000), indicating that H1 is supported. Furthermore, the findings show that green organizational culture has a significant positive impact on environmental performance ($\beta = 0.753$, t = 28.885, p-value = 0.000), supporting H2. Green organizational culture also has

a significant positive impact on green innovation ($\beta = 0.630$, t = 11.842, p-value = 0.000), indicating that H3 is supported. Furthermore, the results H4 is supported ($\beta = 0.385$, t = 6.781, p-value = 0.000), which states that environmental performance has a significant positive impact on organizational performance. Green innovation has a significant positive impact on organizational performance ($\beta = 0.559$, t = 10.562, p-value = 0.000), according to the results of H5. Environmental performance and green innovation were modelled in the present research as a mediating variable between green organizational culture and organizational performance. H6 environmental performance mediates the relationship between green organizational culture and organizational performance ($\beta = 0.290$, t = 6.362, p-value = 0.000), according to the findings. Furthermore, it was shown that green innovation mediates the relationship between green organizational culture and organizational performance ($\beta = 0.352$, t = 7.263, p-value = 0.000). As a result, we can safely say that H7 mediates the relationship between green organizational culture and organizational performance.

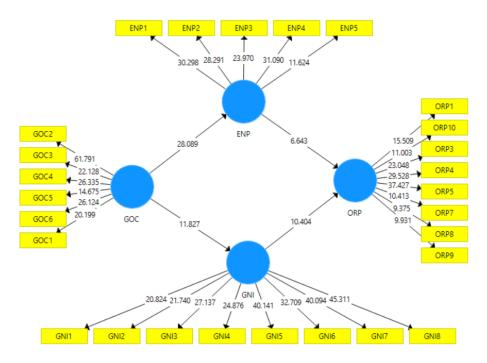


Figure 3. Structural Model

Additionally, this measure contains a structural (inner) model to test research hypotheses. The direct and indirect hypotheses results are shown in Table 6—the structural model as seen in Figure 3.

Some researchers provide another approach to calculating the prediction accuracy of the PLS path model to determine the value of Q^2 and R^2 (Hair et al., 2014). The Q^2 is calculated by utilizing the blindfolding method in SmartPLS 3.3.3. A value of Q^2 higher than 0.02, 0.15, and 0.35 shows that small, medium and large predictive relevance in that order, according to Cohen et al. (2013). While, researchers tend to say that applying f^2 to every path coefficient in the structural model yields inaccurate results (Henseler et al., 2009). Cohen (1998) claims that the values of f^2 , 0.02, 0.15, and 0.35 are regarded as small, medium, and large effect sizes, and that statement is generally accepted. The value of f^2 indicates if the effect of an exogenous construct on the endogenous one is substantial (Gotz et al., 2010).

In other words, R² explains the endogenous construct, which consists of all endogenous variables. In this study, R² 0.767 shows that green organizational culture, green innovation, and environmental performance positively impact an organization's performance. Out of 77% of organizational performance, all exogenous variables can be explained. R² can be classified into various categories, such as "weak" (a value between 0.02 and 0.13), "moderate" (a value between 0.13 and 0.26), and "substantial" (a value higher than 0.26).

The environmental performance (0.104) and green innovation (0.090) have a smaller predictive relevance effect, while organizational performance (0.376) has a large predictive relevance effect. Since this research model has the predictive ability to explain endogenous constructs, the results of this research were meaningful. Table 7 shows that green organizational culture has a smaller effect (0.074) on organizational performance, a large effect on green innovation, and a large impact on the environment. Green innovation has a medium effect on organizational performance, whereas environmental performance has a large effect.

Table 7. Predictive relevance and effect size

| f | Innovation | Organizational Performance | Q^2 |
|------------------------------|------------|----------------------------|-------|
| Green organizational culture | | 0.074 | |
| Environmental performance | | 0.452 | 0.104 |
| Green innovation | | 0.205 | 0.090 |
| Organizational Performance | | | 0.376 |

Both H6 and H7 green innovation and environmental performance mediate the relationship between green organizational culture and organizational performance. Based on the results, it can be concluded that green organizational culture has a beneficial effect on the performance of manufacturing organizations in Malaysia. As postulated in H1 Wang (2019), Chandra et al. (2021) reported similar findings, positively affecting performance by introducing a green organizational culture. Also, green organization culture significantly affected environmental performances, i.e. H2. The findings supported Hadjri et al. (2019) and Hardika et al. (2019) studies which emphasized that green organizational culture is positively linked to environmental performance. The relationship of green organization culture on green innovation that is H3 was supported. This finding was similar to Sepahvand et al., (2020); a green organizational culture may enhance green product innovation performance in an organization. The relationship between green organization cultures on environmental performance i.e. was positive and supported; meanwhile, green organizational culture significantly determines that green innovation leads to organizational performance. The organization's environmental performance increases considerably due to these measures. H4, furthermore, environmental performance was found to affect organizational performance significantly. Similar to Huynh (2020), the researcher concluded from this study that environmental performance significantly improves the organization's performance. H5 More to the point, the pursuit of green innovation improves organizational effectiveness considerably. The findings support those of El-Kassar and Singh (2019), Ifrim et al. (2018), and Wang et al. (2021), who showed that green innovation could help businesses gain a competitive edge.

This result demonstrates that green organizational cultures promote environmentally friendly values, which helps managers become more aware of the resources they use, the waste they make, and the energy they use, increasing organizational performance. While our findings acknowledge that current green environmental regulations and fast-changing technology settings provide significant challenges, they inspire managers to embrace green organizational culture attributes. To make green culture a priority for a business, it should

select managers committed to environmental concerns and reflect the shared values of the green culture the business wants to encourage. Under current rigorous environmental regulations and attitudes, managers should exercise eco-friendly behaviour to expand their businesses' market potential and increase their performance. This study indicates that investment in green innovation was helpful to businesses. In other words, the more investment in green innovation, the stronger the organizational performance.

IMPLICATIONS AND LIMITATIONS

This study's conclusions have theoretical as well as practical ramifications. Theoretically, the study is a few in the manufacturing sector, particularly in Malaysia. There is currently no research on the relationships between green organizational culture and organizational performance, with environmental performance and green innovation mediating. In terms of practical application, this study's findings provide significant advice to senior management on environmental performance and green innovation in manufacturing industries. Due to their mediating roles, integrating environmental performance and green innovation could aid senior management in achieving sustainable growth. These findings demonstrate the importance of green organizational culture in nurturing Malaysia's manufacturing industry's environment, innovation, and performance, developing a strong culture characterized by business process stability and reacting to internal and external environments. However, teamwork, transparency, independence, commitment, employee engagement in decision-making, persistence, imagination, accountability, and other characteristics would lead to positive progress increased organizational productivity.

There are various limitations to this study that the data was accumulated from the manufacturing sector situated only in Malaysia, restricting the findings' applicability to other industries. First, the findings may be applied primarily to the Malaysian manufacturing sector because the data was acquired from the manufacturing sector. However, our research leads us to assume that our findings are applicable to a wide range of different businesses. As a result, future studies might expand this research to additional Malaysian industries. Second, future research can better incorporate additional data and industries to understand the link between green organizational culture and performance, as mediated by environmental performance and green innovation. Third, the study relied solely on quantitative methods and included a small number of variables. Future studies can use qualitative methodologies to understand further the link between green organizational culture, environmental performance, green innovation, and organizational success. Fourth, future studies might examine the role of different kinds of innovation. Finally, future research in Malaysia might focus upon several types of organizational culture and their impact on the environment, innovation, and performance.

Reference:

GREEN ORGANIZATIONAL CULTURE AND ORGANIZATIONAL PERFORMANCE: THE MEDIATING ROLE OF GREEN INNOVATION AND ENVIRONMENTAL PERFORMANCE

ORIGINALITY REPORT

18% SIMILARITY INDEX

8%
INTERNET SOURCES

15% PUBLICATIONS

2%

STUDENT PAPERS

PRIMARY SOURCES

Shahla Asadi, Seyedeh OmSalameh
Pourhashemi, Mehrbakhsh Nilashi, Rusli
Abdullah et al. "Investigating influence of
green innovation on sustainability
performance: A case on Malaysian hotel
industry", Journal of Cleaner Production, 2020

3%

Sascha Kraus, Shafique Ur Rehman, F. Javier Sendra García. "Corporate social responsibility and environmental performance: The mediating role of environmental strategy and green innovation", Technological Forecasting and Social Change, 2020

2%

Publication

www.cbmsbm.com

1 %

etd.uum.edu.my
Internet Source

1 %

| 5 | Juan J. García-Machado, Minerva Martínez- Ávila. "Environmental Performance and Green Culture: The Mediating Effect of Green Innovation. An Application to the Automotive Industry", Sustainability, 2019 | 1% |
|---|--|-----|
| 6 | Mert Gürlek, Muharrem Tuna. "Reinforcing competitive advantage through green organizational culture and green innovation", The Service Industries Journal, 2017 Publication | 1 % |
| 7 | Arsalan Mujahid Ghouri, Venkatesh Mani, Mustafa R. Khan, Naveed R. Khan, Anugamini Priya Srivastava. "Enhancing business performance through green human resource management practices: an empirical evidence from Malaysian manufacturing industry", International Journal of Productivity and Performance Management, 2020 Publication | 1% |
| 8 | Muhammad Waqas, Xue Honggang, Naveed Ahmad, Syed Abdul Rehman Khan, Muzzafar Iqbal. "Big data analytics as a roadmap towards green innovation, competitive advantage and environmental performance", Journal of Cleaner Production, 2021 | 1% |

Publication

| 9 | Abdullah Kaid Al-Swidi, Hamid Mahmood Gelaidan, Redhwan Mohammed Saleh. "The joint impact of green human resource management, leadership and organizational culture on employees' green behaviour and organisational environmental performance", Journal of Cleaner Production, 2021 Publication | <1% |
|----|---|-----|
| 10 | Mingyue Wang, Yingming Li, Junqiang Li, Zitong Wang. "Green process innovation, green product innovation and its economic performance improvement paths: A survey and structural model", Journal of Environmental Management, 2021 Publication | <1% |
| 11 | Nhat Tan Pham, Quyen Phu Thi Phan, Zuzana Tučková, Nga Vo, Lien H.L. Nguyen. "Enhancing the organizational citizenship behavior for the environment: the roles of green training and organizational culture", Management & Marketing, 2018 Publication | <1% |
| 12 | repository.out.ac.tz Internet Source | <1% |
| 13 | Khuram Shahzad, Sami Ullah Bajwa, Ahmed Faisal Imtiaz Siddiqi, Farhan Ahmid, Ali Raza Sultani. "Integrating knowledge management | <1% |

(KM) strategies and processes to enhance

organizational creativity and performance", Journal of Modelling in Management, 2016

Publication

| 14 | www.ijcit.com Internet Source | <1% |
|----|---|-----|
| 15 | pureportal.coventry.ac.uk Internet Source | <1% |
| 16 | Submitted to Universiti Sains Malaysia Student Paper | <1% |
| 17 | B. Ramaseshan, Asmai Ishak, Fazlul K. Rabbanee. "The role of marketing managers' commitment and involvement in marketing strategy implementation", Journal of Strategic Marketing, 2013 Publication | <1% |
| 18 | Submitted to Confederation of Tourism and Hospitality Student Paper | <1% |
| 19 | Submitted to National Chin-Yi University of Technology Student Paper | <1% |
| 20 | Syed Abdul Rehman Khan. "The Critical Success Factors of Green Supply Chain Management in Emerging Economies", Springer Science and Business Media LLC, 2020 Publication | <1% |

| 21 | dr.lib.sjp.ac.lk Internet Source | <1% |
|----|--|-----|
| 22 | ir.uitm.edu.my Internet Source | <1% |
| 23 | "Regional Conference on Science, Technology and Social Sciences (RCSTSS 2014)", Springer Science and Business Media LLC, 2016 Publication | <1% |
| 24 | Abbas Mardani, Dalia Streimikiene, Edmundas Zavadskas, Fausto Cavallaro, Mehrbakhsh Nilashi, Ahmad Jusoh, Habib Zare. "Application of Structural Equation Modeling (SEM) to Solve Environmental Sustainability Problems: A Comprehensive Review and Meta-Analysis", Sustainability, 2017 Publication | <1% |
| 25 | Submitted to Bournemouth University Student Paper | <1% |
| 26 | Submitted to Universiti Teknologi MARA Student Paper | <1% |
| 27 | ugspace.ug.edu.gh Internet Source | <1% |
| 28 | www.tandfonline.com Internet Source | <1% |
| 29 | Muhammad Waqas, Xue Honggang, Naveed Ahmad, Syed Abdul Rehman Khan, Zia Ullah, | <1% |

Muzaffar Iqbal. "Triggering sustainable firm performance, supply chain competitive advantage, and green innovation through lean, green, and agile supply chain practices", Environmental Science and Pollution Research, 2021

Publication

| Ilink.springer.com Noor Aslinda Abu Seman, Kannan Govindan, Abbas Mardani, Norhayati Zakuan et al. "The mediating effect of green innovation on the relationship between green supply chain management and environmental performance", Journal of Cleaner Production, 2019 Publication | 30 | Submitted to Universitas Maritim Raja Ali Haji Student Paper | <1% |
|--|----|--|-----|
| Abbas Mardani, Norhayati Zakuan et al. "The mediating effect of green innovation on the relationship between green supply chain management and environmental performance", Journal of Cleaner Production, 2019 | 31 | | <1% |
| | 32 | Abbas Mardani, Norhayati Zakuan et al. "The mediating effect of green innovation on the relationship between green supply chain management and environmental performance", Journal of Cleaner Production, 2019 | <1% |

<1%

<1%

- Shahid N. Bhuian, Mohsin Habib. "The Relationship Between Entrepreneurship, Market Orientation and Performance", Journal of Transnational Management, 2004

 Publication
- Tzu-Yun Chiou, Hing Kai Chan, Fiona Lettice, Sai Ho Chung. "The influence of greening the suppliers and green innovation on environmental performance and competitive

advantage in Taiwan", Transportation Research Part E: Logistics and Transportation Review, 2011

Publication

| 35 | dokumen.pub Internet Source | <1% |
|----|---|-----|
| 36 | Abdul-Nasser El-Kassar, Sanjay Kumar Singh. "Green innovation and organizational performance: The influence of big data and the moderating role of management commitment and HR practices", Technological Forecasting and Social Change, 2018 Publication | <1% |
| 37 | cscanada.net Internet Source | <1% |
| 38 | www.emeraldinsight.com Internet Source | <1% |
| 39 | Pierre Hadaya. "Determinants and Performance Outcome of SMEs' Use of Vertical B-to-B e-Marketplaces to Sell Products", Electronic Markets, 2008 Publication | <1% |
| 40 | Rong-Huei Chen. "Effects of Green Operations and Green Innovation on Firm's Environmental Performance", Industrial Engineering and Management Systems, 2014 Publication | <1% |
| | | |

| 41 | Usama Awan, Robert Sroufe, Andrzej Kraslawski. "Creativity enables sustainable development: Supplier engagement as a boundary condition for the positive effect on green innovation", Journal of Cleaner Production, 2019 | <1% |
|----|--|-----|
| 42 | bura.brunel.ac.uk Internet Source | <1% |
| 43 | journals.sagepub.com Internet Source | <1% |
| 44 | sophia.stkate.edu Internet Source | <1% |
| 45 | www.mdpi.com Internet Source | <1% |
| 46 | www.researchgate.net Internet Source | <1% |
| 47 | Mas'udah Asmui, Noorsuraya Mohd Mokhtar, Noor Dalila Musa, Adibah Hussin. "Chapter 31 The Implementation of Organizational Green Culture in Higher Educational Institution", Springer Science and Business Media LLC, 2016 Publication | <1% |
| 48 | Md. Shamsul Arefin, Md. Rakibul Hoque, Tareq Rasul. "Organizational learning culture | <1% |

and business intelligence systems of healthcare organizations in an emerging economy", Journal of Knowledge Management, 2020

Publication

Patrick Y. K. Chau, Candy K. Y. Ho. 49 "Developing Consumer-Based Service Brand Equity via the Internet: The Role of Personalization and Trialability", Journal of Organizational Computing and Electronic Commerce, 2008

<1%

Publication

Sanjay Kumar Singh, Manlio Del Giudice, 50 Roberto Chierici, Domenico Graziano. "Green innovation and environmental performance: The role of green transformational leadership and green human resource management", Technological Forecasting and Social Change, 2020

<1%

<1%

Publication

Chalani Lasanthika, Kamani Wanigasuriya, Usha Hettiaratchi, Thamara Amarasekara, Sampatha Goonewardena. "Psychometric Properties and Hidden Dimensionality of the Sinhala Version of End Stage Renal Disease Adherence Questionnaire (SINESRD-AQ) Among Patients Receiving Haemodialysis in a Selected Hospital in Sri Lanka", Research Square Platform LLC, 2021

Publication

52

Ching-Hsun Chang. "Proactive and reactive corporate social responsibility: antecedent and consequence", Management Decision, 2015

<1%

Publication



Industrial Management & Data Systems, Volume 114, Issue 6 (2014-09-16)

<1%

Publication

Exclude quotes

On

Exclude matches

Off

Exclude bibliography

GREEN ORGANIZATIONAL CULTURE AND ORGANIZATIONAL PERFORMANCE: THE MEDIATING ROLE OF GREEN INNOVATION AND ENVIRONMENTAL PERFORMANCE

| GRADEMARK REPORT | | | |
|------------------|------------------|--|--|
| FINAL GRADE | GENERAL COMMENTS | | |
| /0 | Instructor | | |
| , | | | |
| | | | |
| PAGE 1 | | | |
| PAGE 2 | | | |
| PAGE 3 | | | |
| PAGE 4 | | | |
| PAGE 5 | | | |
| PAGE 6 | | | |
| PAGE 7 | | | |
| PAGE 8 | | | |
| PAGE 9 | | | |
| PAGE 10 | | | |
| PAGE 11 | | | |
| PAGE 12 | | | |
| PAGE 13 | | | |
| PAGE 14 | | | |
| PAGE 15 | | | |
| | | | |