e-ISSN 2460-0040

Scientific Journal of Informatics Vol. 4, No. 1, May 2017

p-ISSN 2407-7658

http://journal.unnes.ac.id/nju/index.php/sji

Fuzzy Logic Inference System for Determining The Quality Assessment of Student's Learning ICT

Agus Pamuji

Informatic Engineering Department, FTMIPA, Universitas Indraprasta PGRI Email: agus.pamuji@gmail.com

Abstract

The Assessment that held in the school is one of the learning process in education who do it by teacher. One of the course that exemined is Computer Application. In the computer application have 3 topic, they are Microsoft Word, Microsoft Excel, Microsoft Power Point. The assessment for student's at politecnic about learning computer application have 3 criteria in the selection. First of all, the students have ability to operate computer system generaly, it has understanding the formula on microsoft excel, the students have skill toward any application. In this study, fuzzy logic used for determining the quality assessment of stundent's learning Information and Comunication Technology (ICT) as a tools to analyze any constraint that are known as min-max method. As a result, we have found that the students have good for analyzing in the application from the each question or case of study when the course it has been examined.

Keywords: Assessment, Fuzzy Logic, Quality, Computer Application, Course

1. INTRODUCTION

The assessment is one of learning process in education. It is the last of phase when the lecturers would seen the learning achievment. Therefore, it means that learning were measured by lecturers as master of class when the course will the end. A lecturer will going to assessment toward students both in the class and the laboratory on the particulary a course. In the computer application assessment there are any factors in which influence to a result from during examination, such as behavioral intention, ability understanding a question that is showed, skill, ability to analyze, etc. Today the lecturers very difficult to find how many student have the best result after examination is finished.

However, the lecturers have the data about detail of a student when its contains fully number. In addition, for during assessment that have obcjet oriented standard of quality in the school, so that the lecturers might see the subjective factors. The behavioral student is one of subjective factor when they have good personal. In conclussion, the assessment is a the measuring achivement learning process both in the class and laboratory.

In this study, the material that will examined during assessment in the laboratory. There are operating system, microsoft word, microsoft power point, and microsoft excel. In addition, the examined will be completed by students for 2 hours; besides , both practical and theory will conducted.



2. METHODS

2.1. Fuzzy Logic

The Fuzzy logic was first introduced by Professor Lotfi A Zadeh of California University in June 1965 [14],[3],[7]. It is from generalization of classical logic that have two grade of membership, that is 0 and 1. The fuzzy sets "A" on the universe of "X" is expressed as a set of a sequence pair both discrete and continuous [7].

$$A = \left\{ \left(x, \mu A(x) \right) \middle| x \in X \right\}$$
(1)

There is $\mu A(x)$ as the membership function of fuzzy sets "A". The membership function maps each $x \in X$ at value between 0 and 1, so that is called membership grade, and and is denoted μ . The Fuzzy logic derived from fuzzy set, this is different from a set of assertive; where, an object can be a member or not a member (assertive the set)^(nelly).

The fuzzy set has two attributes[10],[6-7]. First of all, its naming the groups represent the state of the natural language (fast, normal, slow). Second, the value to be the size of variable like 34, 23,2 [5]. Furthermore, things that need to be considered are as follows:

1. Membership Function

The curve shows the mapping of points of data input into the membership value. It has interval 0 until 1[6].

2. Fuzzy Logic Operator

The first of all, AND operator (interception set) is the result of operation (α – predicate), and it to capture the smallest value between the elements of the set, and the is denoted as $\mu A \cap B = \min(\mu A[x], \mu B[y])$. Next, OR operator is union operation; where, its to capture smallest value between the elements of the set, and is denoted as $\mu A \cup B = \max(\mu A[x], \mu B[y])$. Another the fuzzy logic operator is NOT operator that is related set of complement, and is denoted as $\mu A' = 1 - \mu A[x]$.

In the fuzzy logic, membership function that is use triangular curve can be seen in Figure 1 and the curve representation the shoulder in Figure 2; besides, the triangle curve is the combine 2 lines in Figure 3. There is membership function as follow.

$$\mu [x] = \begin{cases} 0; & x \le a \text{ or } x \ge c\\ \frac{x-a}{b-a} & a \le x \le b\\ \frac{c-x}{c-b} & b \le x \le c \end{cases}$$
(2)

Fuzzy Logic Inference System for Determining The Quality Assessment of Student's Learning ICT

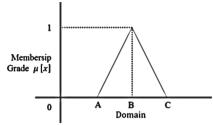


Figure 1. The membership function with the triangle curve

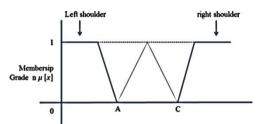


Figure 2. The membership function curve shoulder

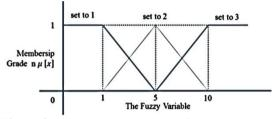


Figure 3. Triangular membership function curve, and curve of membership function shoulder

2.2. Mamdani Method

The Mamdani Method is known min-max method, it was introduced by Ebrahim Mamdani in the 1975. According to Sri Kusumadewi, to get output required four stages, namely:

a. Establishment Fuzzy Sets

In the Mamdani Method, both input and output variable divided into one or more of fuzzy sets can be seen in Figure 4.

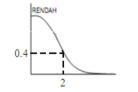


Figure 4. Establishment Fuzzy Sets [8]

Scientific Journal of Informatics , Vol. 4, No. 1, May 2017 | 59

b. Implication Function Application

In the Mamdani Method, implication function used is the minimum. The examples of process implications of the application functionality can be seen in Figure 5 [9].

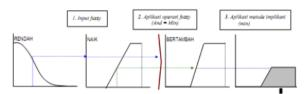


Figure 5. Application Function Minimum Implications [8]

c. The composition of rules

There are several methods that can be used in making the compotitions of rules, namely max (maximum), additive, and probabilistic OR (Kusumadewi)

a) Max Method (Maximum)

In the max method, the solution of fuzzy sets are obtained by taking the maximum value rules. In generaly, it can written :

$$\mu_{sf} = [x_i] \leftarrow \max(\mu_{sf}[x_i], \mu_{kf}[x_i])$$

$$with$$

$$\mu_{sf}[x_i] = nilaikeanggotaansolusifuzzysampaisatuanke - i$$

$$\mu_{kf}[x_i] = nilaikeanggotaansolusifuzzysampaisatuanke - i$$

$$(3)$$

b) Additive Method (Sum)

When the additive method is used, the solution of fuzzy sets are obtained by bounded-sum toward all ouput in fuzzy area. In generaly, it can written [8]:

$$\mu_{sf} = [x_i] \leftarrow \min(1, \mu_{sf}[x_i] + \mu_{kf}[x_i])$$
with
$$\mu_{sf}[x_i] = nilaikeanggotaansolusifuzzysampaisatuanke - i$$

$$\mu_{kf}[x_i] = nilaikeanggotaankonsekuenfuzzysampaisatuanke - i$$

c) Probabilistic Methods OR (probor)

In the probabilistic method OR (probor), the solution is obtained by means of fuzzy setsdo product of all output fuzzy area. Generally written [8-10]:

$$\mu_{sf}[x_i] \leftarrow (\mu_{sf}[x_i] + \mu_{kf}[x_i]) - (\mu_{sf}[x_i] * \mu_{kr}[x_i])$$
(5)
with

$$\mu_{sf}[x_i] = nilaikeanggotaansolusifuzzysampaisatuanke - i$$

$$\mu_{kf}[x_i] = nilaikeanggotaankonsekuenfuzzyaturanke - i$$

d) Assertions (defuzzyfication)

The composition of fuzzy rules to generate an output in the form of numbers in domain The fuzzy set. The are several methods that can be used for the defuzzify, among others [8].

2.3. Research Methodology

In this study, we have several steps methodology in order to support our research will be conducted. The several research methodology in which we have proposed as follows [1], [5], [9]:

a. Identification of Data

Identification of data will conducted by to determinant of variables that were needed in the calculating and analyze of problems. The assessment for ICT (Information and Communication Technology) on the laboratory, and including several point are ability to operate computer system, every student has understanding the formula on microsoft excel, the students have skill toward any application, the last it has behavioral during the examination.

b. Establishment of Fuzzy Sets

In the method mamdani both input variables and output variables divided into one or more fuzzy sets.

c. Implication Function Application

In mamdani method, application functions used for each - each rule is a function Min.

d. Defuzzy

The process of affirmation of (defuzzyfication) using statistical software matlab using the facilities provided on the toolbox fuzzy [12-14].

3. RESULTS AND DISCUSSION

3.1. Collecting and processing data

In this study, the data which were collected includes assessment data that already examined such as microsoft word, microsoft excel, microsoft power point, and operating system in Augustust 2016. These data also are collected both in the class and the laboratory with different of time. We have taken some of sample as many as 20 students, and each sample will represented the subject. There are the data assessment in Table 1.

Subject	Х			Y
	X1	X2	X3	-
1	79	69	99	51
2	76	74	54	68
3	88	61	69	59
4	88	51	81	77
5	63	61	67	74
6	61	74	88	66
7	52	83	64	90
8	76	88	69	98
9	58	53	80	50
10	83	50	97	99
11	74	53	57	58

Table 1. Result Final Test on Assessment Computer Application

12	95	70	92	71
13	98	67	88	99
14	58	55	73	72
15	74	62	86	61

Description:

X1 : Microsoft Word

X2 : Microsoft Excel

X3 : Microsoft Power Point

Y : Operating System

Data processing was performed with determining the variables, the rules of dicourse and followed with forming a fuzzy sets. Determination of variables, and the rules of discourse can be collected on the table ,and on the table. The next step is a make membership function for each the variable X1, X2, X3, and Y as shown in Table 2 and Table 3.

Notes Final test for
Final test for
Final test for
Microsoft Office
Final test for
Operating System
The quality
assesment result
)

	Table 3. Fuzzy Sets						
Function	Variable	Fuzzy Sets Name	Rules Of Discourse	Domain Unit			
		Less		30 - 60			
	Х	Moderate	[30 - 95]	50 - 80			
Innut		Good		60 - 95			
Input		Less		25 - 53			
	Y	Moderate	[25 - 90]	50 - 70			
		Good		55 - 90			
		Less		0 - 60			
Ouput	Z	Moderate	[0 - 100]	30 - 70			
		Good		40 - 100			

There are several rules in which would identified related assessment, and this indicated as achievement at the particular courses who were followed by the students, they are as follow [13]:

- a. If (Microsoft Office (X) is Less) and (Operating System (Y) is Less) then (Quality(Z) is Less)
- b. If (Microsoft Office (X) is Less) and (Operating System (Y) is Moderate) then (Quality(Z) is Less)
- c. If (Microsoft Office (X) is Less) and (Operating System (Y) is Good) then (Quality(Z) is Moderate)
- d. If (Microsoft Office (X) is Less) and (Operating System (Y) is Moderate) then (Quality(Z) is Moderate)

- e. If (Microsoft Office (X) is Less) and (Operating System (Y) is Good) then (Quality(Z) is Good)
- f. If (Microsoft Office (X) is Less) and (Operating System (Y) is Good) then (Quality(Z) is Less)
- g. If (Microsoft Office (X) is Moderate) and (Operating System (Y) is Less) then (Quality(Z) is Less)
- h. If (Microsoft Office (X) is Moderate) and (Operating System (Y) is Less) then (Quality(Z) is Moderate)
- i. If (Microsoft Office (X) is Moderate) and (Operating System (Y) is Moderate) then (Quality(Z) is Moderate)
- j. If (Microsoft Office (X) is Moderate) and (Operating System (Y) is Good) then (Quality(Z) is Moderate)
- k. If (Microsoft Office (X) is Moderate) and (Operating System (Y) is Good) then (Quality(Z) is Good)
- 1. If (Microsoft Office (X) is Moderate) and (Operating System (Y) is Good) then (Quality(Z) is Less)
- m. If (Microsoft Office (X) is Good) and (Operating System (Y) is Less) then (Quality(Z) is Less)
- n. If (Microsoft Office (X) is Good) and (Operating System (Y) is Moderate) then (Quality(Z) is Moderate)
- o. If (Microsoft Office (X) is Good) and (Operating System (Y) is Moderate) then (Quality(Z) is Good)
- p. If (Microsoft Office (X) is Good) and (Operating System (Y) is Good) then (Quality(Z) is Moderate)
- q. If (Microsoft Office (X) is Good) and (Operating System (Y) is Good) then (Quality(Z) is Good)

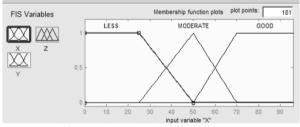


Figure 6. Membership function X

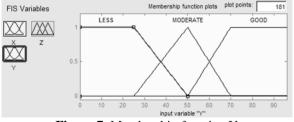


Figure 7. Membership function Y

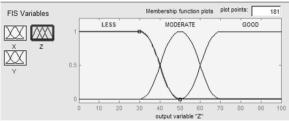


Figure 8. Membershiop function Z

The Figure 6, and the Figure 7 indicates the set each variable input as criteria asessment, and Figure 8 describes the output generated from two input variabel set.

4. CONCLUSION

All step in this study about fuzzy logic that discussed, and analayze its had the case of examination in the lab with course on computation mastery been done. As a result, this study will provides the statement namely: most the students have a good for achievement in computation course especially the microsoft office that can be shown by final examination. In addition, the assessment that the fuzzy logic can to clasified the degree of achievement of learning outcomes. The next research, this study include the method that discussed assessment topic, it will considered to rating as the development in the fuzzy logic as well as recomendation system with their collaboration.

5. REFERENCES

- Abdullah, S. L., Omar, M., Fazril, M., & Idris, M. 2011. Team Achievements Equality Using Fuzzy Rule-based Technique. *World Applied Sciences Journal*, 15(3), 359-363.
- [2] Amelia, R. 2013. Implementasi Metode Fuzzy Tsukamoto Pada Penentuan Harga Jual Barang Dalam Konsep Fuzzy Logic. *Pelita Informatika Budi Darma*, 5(2), 104-109.
- [3] Belohlavek, R., & Klir, G. J. 2011. *Concepts and Fuzzy Logic*. Massachusetts: Massachusetts Institute of Technology.
- [4] Djunaidi, M., Setiawan, E., & Andista, F. W. 2005. Penentuan Jumlah Produksi Dengan Aplikasi Metode Fuzzy – Mamdani. Jurnal Ilmiah Teknik Industri, 4(2), 95-104.
- [5] Haryanto. 2015. Pengembangan Computerized Adaptive Testing (Cat) Dengan Algoritma Logika Fuzzy. *Jurnal Penelitian dan Evaluasi Pendidikan*, 15(1), 47-70.
- [6] Kaswidjanti, W., Aribowo, A. S., & Wicaksono, C. B. 2014. Implementasi Fuzzy Inference System Metode Tsukamoto Pada Pengambilan Keputusan Pemberian Kredit Pemilikan Rumah. *Telematika*, 10(2), 137-146.
- [7] Klir, G. J., & Yuan, B. 1995. *Fuzzy Sets And Fuzzy Logic*. New Jersey: Prentice Hall.

- [8] Kusumadewi, S. 2003. Artificial Intelligence ((Teknik dan Aplikasinya) . Yogyakarta: Graha Ilmu.
- [9] McNeill, F. M., & Thro, E. 1994. *Fuzzy Logic a Practical Approach*. Boston: AP Professional.
- [10] Nykänen, O. 2006. Inducing Fuzzy Models for Student Classification. *Educational Technology & Society*, 9(2), 223-234.
- [11] Primartha, R., & Fathiyah, N. 2010. Sistem Pakar Fuzzy Untuk Diagnosis Kanker Payudara Menggunakan Metode Mamdani. *Jurnal Generic*, 8(1), 190-197.
- [12] Santosa, H. 2014. Aplikasi Penentuan Tarif Listrik Menggunakan Metode Fuzzy Sugeno. Jurnal Sistem Informasi Bisnis, 28-39.
- [13] Tarmudi, Z., Sarahintu1, Z., & Lepit, A. 2015. Evaluation of Pre-Diploma Students using Fuzzy Approach. *Jurnal Intelek*, *10*(1), 37-41.
- [14] Widiastuti, N. I. 2012. Model Perilaku Berjalan Agen-Agen Menggunakan Fuzzy Logic. Jurnal Komputer dan Informatika, 1(1), 37-43.
- [15] Yulianto, S., W, I. R., & Oktriani, M. 2008. Aplikasi Pendukung Keputusan Dengan Menggunakan Logika Fuzzy (Studi Kasus: Penentuan Spesifikasi Komputer Untuk Suatu Paket Komputer Lengkap). Jurnal Informatika, 4(2), 159-173.